

HammondCare

An independent Christian charity

The Palliative Care Home Support Program

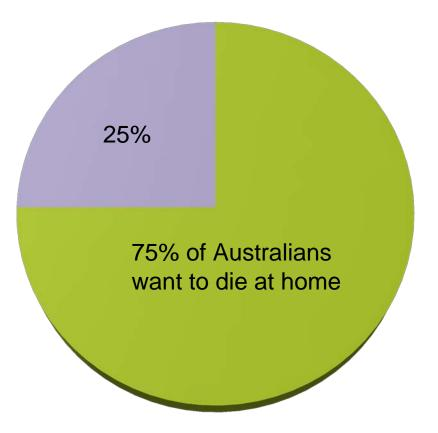
A collaboration between HammondCare, Sacred Heart Health Service, Calvary Healthcare and Palliative Care Teams in 7 NSW LHDs

September 2015



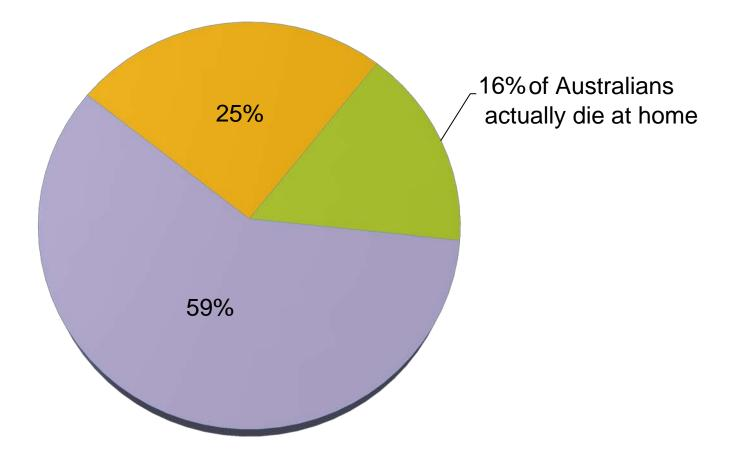
An independent Christian charity

Dying at home





Dying at home





Palliative Care Home Support Program – Supports people who wish to die at home










Palliative Care Home Support Program – a Consortium project









Palliative Care – Aged Care Collaboration



An independent Christian charity



SACRED HEART HEALTH SERVICE



С Ο Μ Μ \mathbf{O} Ν G \mathbf{O} Α



7 NSW LHDs – SPC Teams

Local community care providers

Paediatric Palliative Care Network

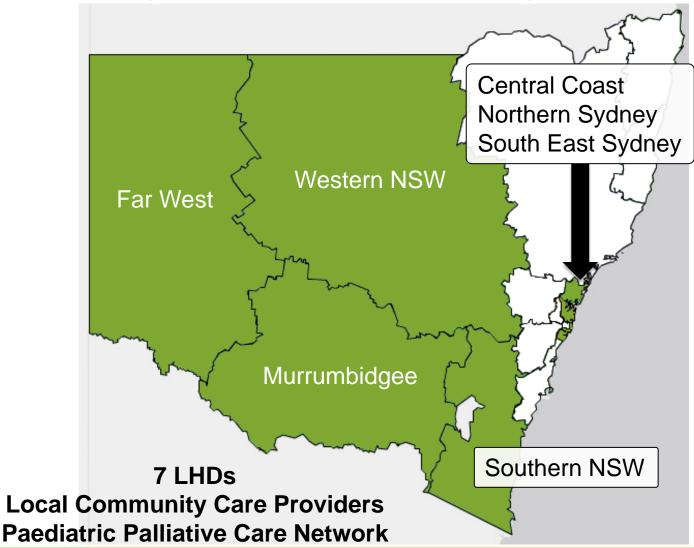


Common goal

To help those who want to die at home, or remain at home for as long as possible, to have the opportunity to do so



Connecting and collaborating with 7 LHDs





Palliative Care Home Support Packages



48 hours end-of-life home care

Care workers with specialised palliative care training

Oversight and Case Management by existing Specialist Palliative Care teams

- Rapid response end-of-life supportive care provided by care workers with specialised palliative care training:
 - Assistance with ADLs
 - Personal and domestic care support:
 - Personal care
 - Household assistance, shopping
 - Basic nursing care
 - Carer support
 - Consumables, as required
 - Access to equipment pools (in kind)



Working under the guidance of community palliative care teams

Existing Community Palliative Care Service Provider identifies need and requests package based on eligibility criteria.



HammondAtHome responds to package request and arranges Palliative Care Home Support Worker.



Palliative Care Case Manager briefs Palliative Care Home Support Worker.



End of package review with CPCT, patient & family regarding need for additional service.

Patient, family, CPCT agree and guide care.

Palliative Care Home Support Worker joins existing multi-disciplinary Palliative Care Team delivering up to 48 hours end-of-life care under guidance of CPCT.



Eligibility Criteria

- Patient has expressed a wish to remain at home for as long as possible; AND
- their palliative care phase is either deteriorating or terminal; *AND* <u>one</u> or <u>more</u> of the following are present:
- Family carer is physically/emotionally unable to continue caring at home without support
- □ There is limited family support
- □ There are specific cultural/spiritual issues necessitating extra support
- □ Carer stress is high
- □ Functional ability of patient is poor



Targeted recruitment

- Recruitment not a place for L-platers
- Experienced community care workers
- HammondCare have brokerage agreements with community care providers recommended by LHDs



Care worker training

- Training material based on successful palliative care training of 5,000 care workers in NZ
- Revised for Australian setting
- 4 modules over 2 days
- Local Palliative Care Teams join with HC to provide training



Fundamentals of end of life care

Module One

Part 1: Essence of palliative care

Part 2: Ethical issues in palliative and end of life care

Module Two

Communication



Fundamentals of end of life care

Module 3

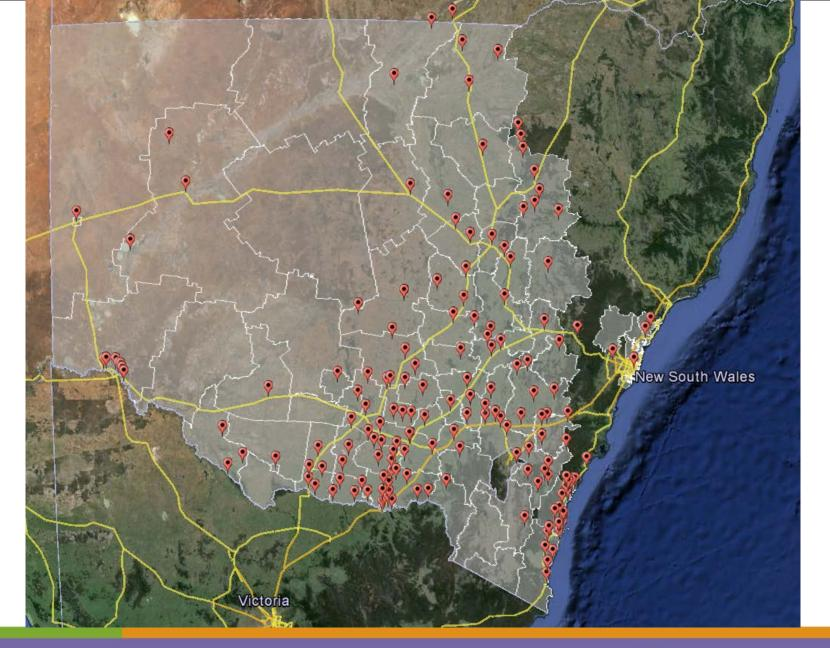
Part 1: Pain and symptom management

Part 2: Last days

Module 4

- Part 1: Grief and loss
- Part 2: Self care







Palliative Care Home Support Program Care Worker role

- Whatever is needed! Mostly personal care & support for exhausted carers
- Allows carers to take a break & then continue to provide care
- Gives carers confidence to be supported and to rest, particularly at night knowing their loved one is in good hands
- Care is available, any time day or night



Expanded community Palliative Care

- First package delivered October 2013
- 350 + care workers trained in 7 LHDs
- 607 packages delivered to July 2015 (555 patients)
- 499 patient deaths, 387 died at home (78%)
- Packages available in RACFs
- Challenge rural take-up
- Expanded referral base






Main benefits of the Program

- Patients get to shape their end of life care
- Packages available across all age groups, including paediatric
- Every one of the 500+ packages has looked different
- Every package is patient-driven, taking into account what is important to them and their family









Our mission Our passion is improving quality of life for people in need